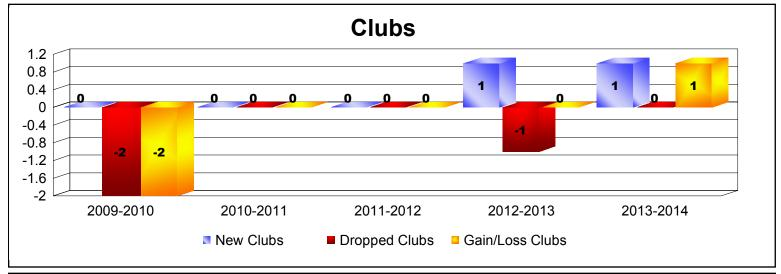
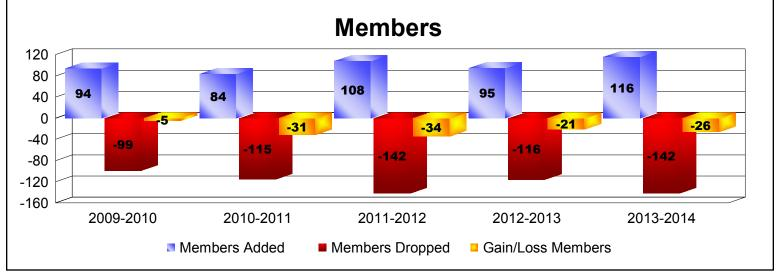
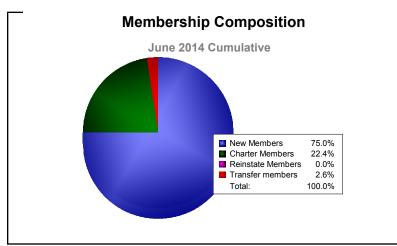
District 107 K

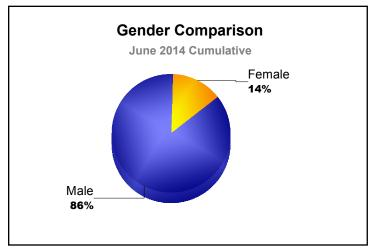
As of June 2014 Cumulative

Year	New Clubs	Dropped Clubs	Gain/ Loss Clubs	New Members	Charter Members	Reinstate Members	Transfer Members	Total Member Added	Total Members Dropped	Gain/ Loss Members
2009-2010	0	-2	-2	87	0	0	7	94	-99	-5
2010-2011	0	0	0	80	0	0	4	84	-115	-31
2011-2012	0	0	0	93	0	3	12	108	-142	-34
2012-2013	1	-1	0	61	28	2	4	95	-116	-21
2013-2014	1	0	1	87	26	0	3	116	-142	-26
Average	0	-1	0	82	11	1	6	99	-123	-23









MBR0065 Page 1 of 1 9/2/2014 12:29:36PM